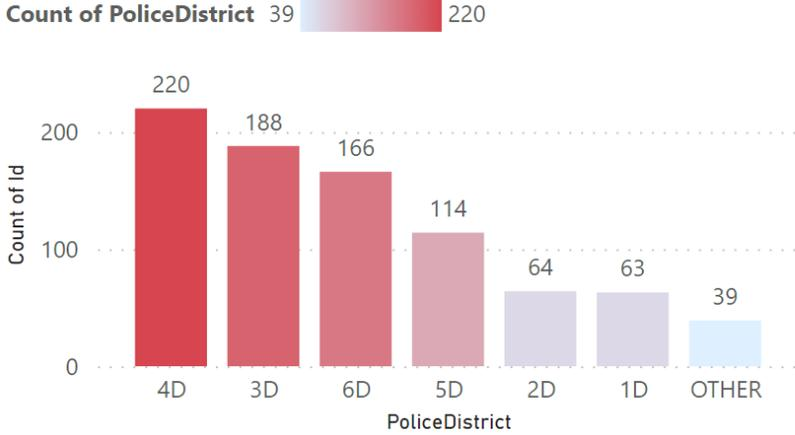


# Montgomery County Police Department Juvenile Arrest/Referral Processing System

### Police District



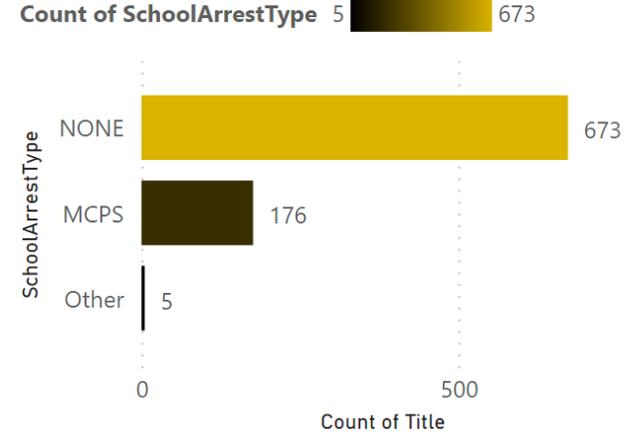
### Number of Entries

854

### School Reportable

323

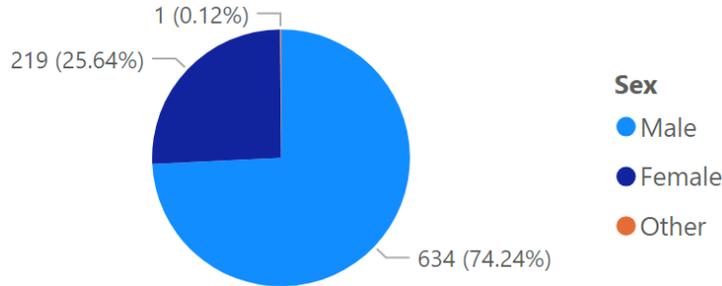
### School Arrest Type



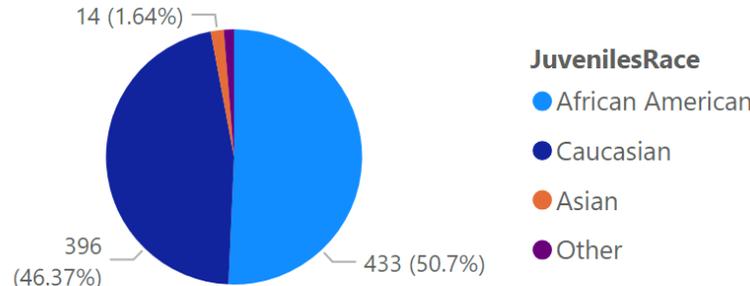
### Charges

- ListoutCharges
- 1 Count of Assault - Sec Degree in violation of MD Annotated Code CR 3-203
  - 1 Count of Robbery in Violation of MD annotated Code CR 3-402
  - 1 Count of Assault - Second Degree in violation of MD Annotated Code CR 3-203
  - 1 Count of Robbery in Violation of MD annotated Code CR 3-402
  - 1 Count of Assault- Second Degree in violation of MD annotated code CR 3-203
  - 1 Count of Robbery in Violation of MD annotated Code CR 3-402

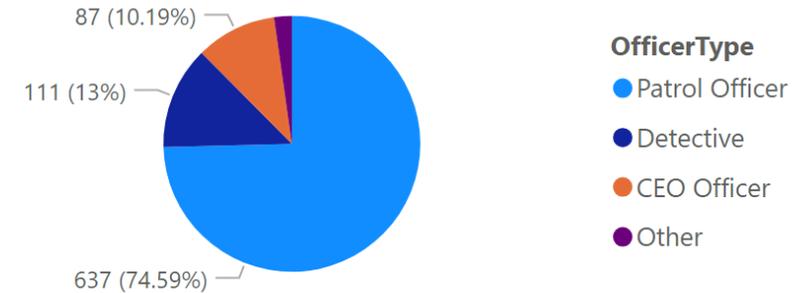
### Reported Sex of Individual



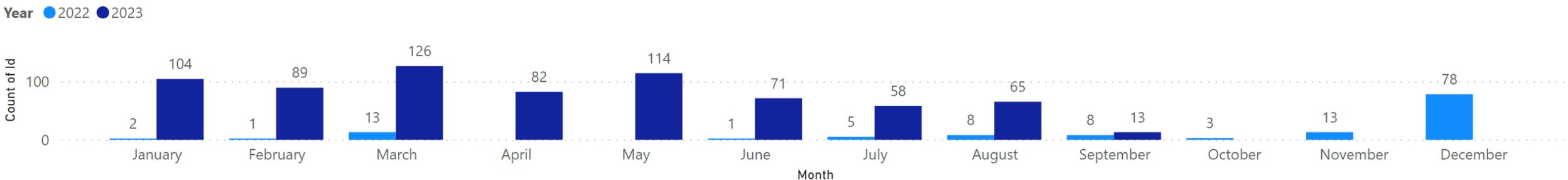
### Reported Race



### Officer Type



### Incidents by Month/Year



Count of Juvenile Arrestees (County Wide):

Role	Year					Total
	2019	2020	2021	2022	2023*	
Arrestees	1646	654	393	699	690	4118

Count of Juvenile Arrestee (County Wide):

Classification	Year					Total
	2019	2020	2021	2022	2023*	
Murder and Nonnegligent Manslaughter	1	0	5	6	2	14
Forcible Rape	21	10	15	13	4	63
<b>Robbery</b>	<b>157</b>	<b>47</b>	<b>42</b>	<b>79</b>	<b>98</b>	<b>423</b>
Aggravated Assault	30	21	20	52	30	153
Burglary/Breaking and Entering	97	100	41	107	37	382
Larceny-Theft	387	123	57	109	128	804
<b>Motor Vehicle Theft</b>	<b>48</b>	<b>41</b>	<b>58</b>	<b>80</b>	<b>141</b>	<b>368</b>
<b>Other Assaults</b>	<b>221</b>	<b>75</b>	<b>59</b>	<b>104</b>	<b>99</b>	<b>558</b>
Arson	5	4	1	5	3	18
Forgery and Counterfeiting	0	2	0	0	0	2
Fraud	0	0	0	0	0	0
Embezzlement	0	0	0	0	0	0
Stolen Property; Buying, Receiving, Possessing	2	0	0	0	0	2
<b>Vandalism</b>	<b>48</b>	<b>20</b>	<b>10</b>	<b>19</b>	<b>8</b>	<b>105</b>
Weapons; Carrying, Possessing, etc.	65	29	24	47	40	205
Sex Offenses (Except Rape and Prostitution)	27	8	5	4	10	54
<b>CDS Events</b>	<b>344</b>	<b>106</b>	<b>13</b>	<b>27</b>	<b>33</b>	<b>523</b>
Manufacturing / Selling	44	14	1	2	6	67
Possession CDS / Implements	300	92	12	25	27	456
Offenses Against the Family and Children	0	1	0	1	0	2
Juvenile Offenses (Excluding Runaway)	0	0	0	0	7	7
<b>Liquor Laws</b>	<b>107</b>	<b>32</b>	<b>24</b>	<b>16</b>	<b>16</b>	<b>195</b>
Disorderly Conduct	32	8	4	12	5	61
Other Offenses (Except Traffic)	49	25	13	17	25	129
Pornography	1	1	2	2	0	6
Rogue and Vagabond	5	5	0	1	0	11
Trespassing	24	8	4	8	13	57
All Other Offenses	19	11	7	6	12	55
Driving Under the Influence	5	2	2	1	4	14
<b>Total</b>	<b>1646</b>	<b>654</b>	<b>393</b>	<b>699</b>	<b>690</b>	<b>4082</b>

\*2023 includes arrests up to 9/12/2023

## JUVENILE CARJACKING ARRESTS

Year	Juveniles
2019	2
2020	7
2021	22
2022	30
2023 YTD	17

**Results filtered by Approximate age column < 18**

**TPPD results removed**

**Results 2021-2023 compared to Carjacking Matrix (Corrections made for arrestees only listed in report narratives)**

So "Attempted Murder" turns out to be a tricky one for a data pull. Basically, it's charging language, and not one of our offense codes. And unfortunately, me and my crew don't have access to CRIMS for charge.

### Count of Aggravated Assaults with Serious Injuries (Juveniles)

Reported Injury	Year					Total
	2019	2020	2021	2022	2023*	
Shot	16	26	41	37	40	160
Other major injury	44	50	57	97	96	344
Severe laceration	97	97	82	79	71	426
<b>Total</b>	<b>157</b>	<b>173</b>	<b>180</b>	<b>213</b>	<b>207</b>	<b>930</b>

\*2023 includes arrests up to 9/15/2023